PK7500DF

Profile™ Series 27" Built-In Double Convection Wall Oven

Dimensions and Installation Information (in inches)

Cabinet

Oven

A – Overlap of oven at top of cutout

D – Overall depth with handle

E – Overall height with trim

F - Overall width

C – Overlap of oven at bottom of cutout

B – Overlap of oven over side of edges of cutout

Most 30" Wall Cabinets can be used with this unit.

Note: These ovens are not approved for stackable installations. Cabinets installed adjacent to wall ovens must have an adhesion spec of at least a 194°F temperature rating.

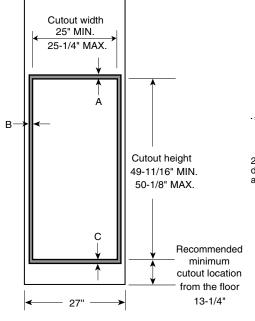
Door handle protrudes 3" from door face. Cabinets and drawers on adjacent 45° and 90° walls should be placed to avoid interference with the handle.

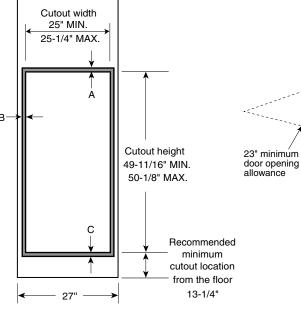
Electric wall ovens are not approved for installation with a plug and receptacle. They must be hard wired in accordance with installation instructions.

Installation Information: Before installing, consult installation instructions packed with product for current dimensional data.

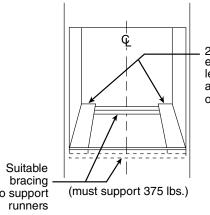
Side-by-side installations require at least 2" between cutouts.

KW Rating		
240V	7.2	
208V	5.4	
Breaker Size		
240V	30 Amps	
208V	30 Amps	





PK7500	
27"	
1"	
1"	
1"	
26-23/32"	
52-1/8"	to
26-23/32"	



Condui

2 x 4 or equivalent runners level with bottom of cutout and flush with sides of cutout or solid bottom floor.

8-3/4" MAX.

Cutout depth 23-1/2" MIN Junction box

location

44" to

bottom of

junction box



Underwriters Laboratories



For answers to your Monogram® or GE appliance questions, visit our website at geappliances.com or call GE Answer Center® service, 800.626.2000.



PK7500DF

Profile™ Series 27" Built-In Double Convection Wall Oven

Features and Benefits

- True European Convection (Upper Oven Only) Achieve delicious results from a third heating element and fan combination
- Connected Wirelessly control oven functions from your smartphone
- Ten-Pass Bake Element Even baking is assured with heat that covers more surface area
- Eight-Pass Broil Element Get full broil coverage and even browning from edge to edge
- Self-Clean Heavy-Duty Roller Rack Easily access items with racks that glide smoothly
- Halogen Interior Oven Lighting Easily see how your food is baking
- Self-clean with Steam Clean Option (Both Ovens) Clean your oven the way you want
- Glass Touch Controls Set temperatures quickly and clean with little effort
- Double Oven 8.6 cu. ft. Total Oven Capacity (4.3 cu. ft. Both Ovens)
 Large meals are easy with capacity that fits more at one time
- Black Gloss Oven Interior Enjoy a clean and sleek appearance
- Model PK7500DFBB Black on black
- Model PK7500DFWW White on white

