## FRIGIDAIRE.

# **Top Mount Refrigerators**

FFHT2131Q S/M/P/E



## Signature Features

## Store-More™ Capacity

Our large capacity refrigerator gives you room to store more.

## SpillSafe® Shelves

Designed to keep spills contained, making cleanup a breeze.

## Store-More™ Humidity-Controlled Crisper Drawers

Our humidity-controlled crisper drawers are designed to keep your fruits and vegetables fresh so you don't have to worry about stocking up.

## **Full-Width Wire Freezer Shelf**

Gives you a way to organize items in your freezer better so you can find food quickly.

## 21 Cu. Ft. Top Mount

#### **Product Dimensions**

Height (Including Hinges & Rollers)

Width 30"

Depth (Including Door) 31-3/4"

#### More Easy-To-Use Features

**Independent Temperature Controls** 

Color-Coordinated Door Handle<sup>1</sup>

Color-Coordinated Door Hinge Covers<sup>1</sup>

#### Half-Width Drawer

Offers you another storage option that is conveniently located so you have easy access to foods such as deli meat and cheeses.

#### Clear Dairy Door

#### Reversible Door

Door can be installed to open left or right based on your needs.

ENERGY STAR®



#### Available in:

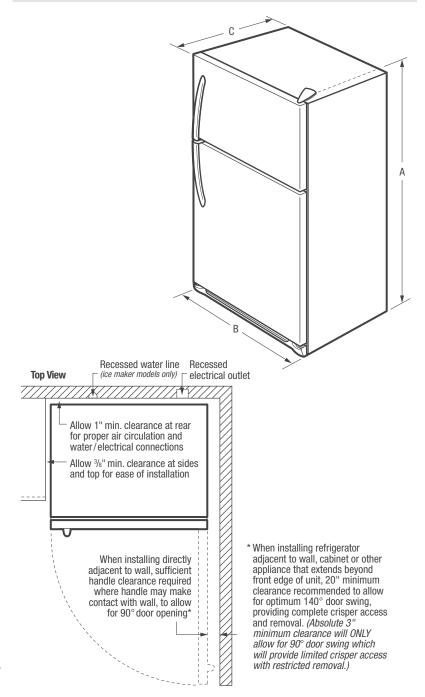


<sup>1</sup>Select models only.

FFHT2131Q S/M/P/E **21 Cu. Ft.** 

Fastures		
Features		
Door Design	UltraSoft™	
Door Handle Design	Stainless Steel (S), Color-Coordinated (M/P/E)	
Cabinet Finish (Textured)	Black (S), Color-Coordinated (M/P/E)	
Door Stops	Yes	
Door Hinge Covers	Black (S), Color-Coordinated (M/P/E)	
Door Reverse Option	Yes	
Rollers - Front/Rear	Adjustable / Yes	
Sound Package		
Toe Grille	Black (S), Color-Coordinated (M/P/E)	
Refrigerator Features		
Interior Lighting	Bright	
Refrigerator Shelves	2 Full-Width SpillSafe® Glass	
Deli Drawer	1 Half-Width	
Wine/Can Rack		
Store-More™ Crisper Drawers	2 Clear	
Humidity Controls	2	
Dairy Compartment	Clear Dairy Door	
Door Bins	3 Full-Width White	
Door Racks		
Non-Slip Bin Liner		
Tall Bottle Retainers		
Gallon Door Storage	1	
Freezer Features		
Door Bins	2 Full-Width Clear	
Door Racks		
Freezer Shelves	1 Full-Width Wire	
Factory Ice Maker w/ Large Ice Bin	Optional (PN# IM116)	
Lighting		
Certifications		
ENERGY STAR*	Yes	
Specifications		
Total Capacity (Cu. Ft.)	20.5	
Refrigerator Capacity (Cu. Ft.)	15.4	
Freezer Capacity (Cu. Ft.)	5.1	
Power Supply Connection Location	Right Bottom Rear	
Water Inlet Connection Location	Bottom Right	
Voltage Rating	120V/60Hz/15A	
Connected Load (kW Rating) @ 120 Volts <sup>1</sup>	0.72	
Amps @ 120 Volts	6.0	
Minimum Circuit Required (Amps)	15	
Shipping Weight (Approx.)	220 Lbs.	

<sup>1</sup>For use on adequately wired 120V, dedicated circuit having 2-wire service with a separate ground wire. Appliance must be grounded for safe operation.

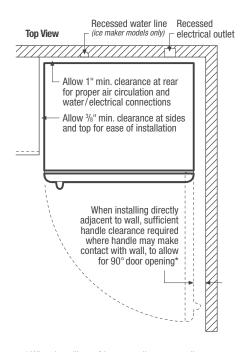


NOTE: For planning purposes only. Always consult local and national electric and plumbing codes. Refer to Product Installation Guide for detailed installation instructions on the web at frigidaire.com.

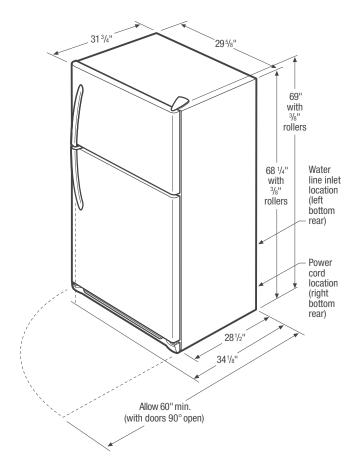


Product Dimensions	
A-Height (Incl. Hinges & Rollers)	69"
B-Width	30"
C-Depth (Incl. Door)	31-3/4"
Depth with Door Open 90°	60"

Accessories information available on the web at frigidaire.com



\* When installing refrigerator adjacent to wall, cabinet or other appliance that extends beyond front edge of unit, 20" minimum clearance recommended to allow for optimum 140° door swing, providing complete crisper access and removal. (Absolute 3" minimum clearance will ONLY allow for 90° door swing which will provide limited crisper access with restricted removal.)



#### **Top Mount Refrigerator Specifications**

- Product Shipping Weight (approx.) 220 Lbs.
- An electrical supply with grounded three-prong receptacle is required. The power supply circuit must be installed in accordance with current edition of National Electrical Code (NFPA 70) and local codes & ordinances.
- Voltage Rating 120V/60 Hz/15 Amps
- · Connected Load (kW Rating) @ 120 Volts = 0.72 kW
- Amps @ 120 Volts = 6.0 Amps
- · Always consult local and national electric & plumbing codes.
- Floor should be level surface of hard material, capable of supporting fully loaded refrigerator.
- Minimum 3/8" clearance required for sides and top of refrigerator with 1" clearance at rear to allow for ease of installation, proper air circulation, and plumbing/electrical connections.
- When installing refrigerator adjacent to wall, cabinet or other appliance that extends beyond front edge of unit, 20" minimum clearance recommended to allow for optimum 140° door swing, providing complete crisper access and removal. (Absolute 3" minimum clearance will ONLY allow for 90° door swing which will provide limited crisper access with restricted removal.)

- To ensure optimum performance, do not install in areas where temperature drops below 55°F or rises above 110°F and avoid installing in direct sunlight or close proximity to range, dishwasher or other heat source.
- For proper ventilation, front grille MUST remain unobstructed.
- · Recess electrical outlet when possible.
- Optional Ice Maker Kit (PN# IM116) available for installation in ice maker-ready models only.
- Water recess on rear wall recommended to prevent water line damage.
- Water Pressure Cold water line must provide between 30 and 100 pounds per square inch (psi).
- Copper tubing with 1/4" O.D. recommended for water supply line with length equal to distance from rear of unit to household water supply line plus 7 additional feet. Optional Water Supply Installation Kits available.
- Adjustable front rollers to assist with door alignment.

Note: For planning purposes only. Refer to Product Installation Guide on the web at frigidaire.com for detailed instructions.

### **Optional Accessories**

• Ice Maker Kit - (PN# IM116).



subject to change

FRIGIDAIRE.