Rolling Door Hardware Kits



# Quiet Glide Barn Door





## **Contemporary Roller Straps**



Triangle 5.36"W x 4.93"H



Circles 2"W x 4.86"



**Round Stick** 2.75"W x 6.67"H



Castle 2 3"W x 6.5"H



**Basic Rectangle** 2.62W x 5"H



**Cube Stick** 2.9"W x 6.8"H



**Notched Rectangle** 3"W x 6"H



Horseshoe 4.12"W x 6.17"H

### **Complete Rolling Door Kit**

This kit comes with all the parts needed to hang a standard 36" door including a 6' rail, five wall mounting brackets, two roller straps, one center guide, stops. Choose short or long wall mount brackets.



QG110007 QG110008

Part#

OG120007

OG120008

QG1300BR02

OG1300BR07

QG1300BR08

OG1300C02

OG1300C07 QG1300C08

QG1300C202

QG1300C207

OG1300C208

QG1300CS02

QG1300CS07

QG1300CS08 QG1300DH02

OG1300DH07 QG1300DH08

OG1300GB02 QG1300GB07

OG1300GB08 OG1300GB11

QG1300HK02

QG1300HK07

QG1300HK08

OG1300HS02

QG1300HS07

QG1300HS08

QG1300IC02

OG1300IC07

QG1300IC08

QG1300IC11

OG1300NK02

QG1300NK07

OG1300NK08

OG1300NR02

QG1300NR07

QG1300NR08

QG1300PL02

OG1300PL07 QG1300PL08

QG1300PL11

QG1300RS02

QG1300RS07

OG1300RS08

QG1300ST02

QG1300ST07

QG1300ST08

QG1300T02 QG1300T07

QG1300T08

QG1300TM02

QG1300TM07

OG1300TM08

Spade 10.5" H 3"W

### **Hand Forged Kits**

Spade & Fleur-de-Lis are hand forged, hammered finish, custom made hardware exclusively for QuietGlide.



Complete Rolling Door Kit (with Long Brackets) Spade Hardware Long Bracket Kit Oil Rubbed Bronze Spade Hardware Long Bracket Kit Black Fleur-de-Lis Hardware Long Bracket Kit Oil Rubbed Bronze Fleur-de-Lis Hardware Long Bracket Kit Black Basic Rectangle Hardware Long Bracket Kit Satin Nickel Basic Rectangle Hardware Long Bracket Kit Oil Rubbed Bronze Basic Rectangle Hardware Long Bracket Kit Black Circles Hardware Long Bracket Kit Satin Nickel Circles Hardware Long Bracket Kit Oil Rubbed Bronze Circles Hardware Long Bracket Kit Black Castle 2 Hardware Long Bracket Kit Satin Nickel

Castle 2 Hardware Long Bracket Kit Oil Rubbed Bronze Castle 2 Hardware Long Bracket Kit Black

Cube Stick Hardware Long Bracket Kit Satin Nickel Cube Stick Hardware Long Bracket Kit Oil Rubbed Bronze Cube Stick Hardware Long Bracket Kit Black Double Horse Hardware Long Bracket Kit Satin Nickel

Double Horse Hardware Long Bracket Kit Oil Rubbed Bronze Double Horse Hardware Long Bracket Kit Black GingerBread Hardware Long Bracket Kit Satin Nickel GingerBread Long Bracket Kit Oil Rubbed Bronze GingerBread Hardware Long Bracket Kit Black GingerBread Hardware Long Bracket Kit Barn Red

Hook Hardware Long Bracket Kit Satin Nickel Hook Hardware Long Bracket Kit Oil Rubbed Bronze Hook Hardware Long Bracket Kit Black

Horseshoe Hardware Long Bracket Kit Satin Nickel Horseshoe Hardware Long Bracket Kit Oil Rubbed Bronze Horseshoe Hardware Long Bracket Kit Black Ice Cream Cone Hardware Long Bracket Kit Satin Nickel Ice Cream Cone Long Bracket Kit Oil Rubbed Bronze Ice Cream Cone Hardware Long Bracket Kit Black Ice Cream Cone Hardware Long Bracket Kit Barn Red Kaminski Wolf Hardware Long Bracket Kit Satin Nickel Kaminski Wolf Long Bracket Kit Oil Rubbed Bronze Kaminski Wolf Hardware Long Bracket Kit Black Notched Rectangle Hardware Long Bracket Kit Satin Nickel

Notched Rectangle Hardware Long Bracket Kit Oil Rubbed Bronze Notched Rectangle Hardware Long Bracket Kit Black Palm-Leis Hardware Long Bracket Kit Satin Nickel Palm-Leis Long Bracket Kit Oil Rubbed Bronze Palm-Leis Hardware Long Bracket Kit Black Palm-Leis Hardware Long Bracket Kit Barn Red Round Stick Hardware Long Bracket Kit Satin Nickel Round Stick Hardware Long Bracket Kit Oil Rubbed Bronze Round Stick Hardware Long Bracket Kit Black Stick Hardware Long Bracket Kit Satin Nickel Stick Hardware Long Bracket Kit Oil Rubbed Bronze Stick Hardware Long Bracket Kit Black

Triangle Hardware Long Bracket Kit Satin Nickel Triangle Hardware Long Bracket Kit Oil Rubbed Bronze Triangle Hardware Long Bracket Kit Black Top Mount Hardware Long Bracket Kit Satin Nickel Top Mount Long Bracket Kit Oil Rubbed Bronze

Top Mount Hardware Long Bracket Kit Black



Fleur-de-Lis 11.75"H 3.25"W



## Quiet Glide Barn Door







Kaminski Wolf















2.5"W x 6.25"H 4.875"W x 8.625"H

Top Mount 4.5"W x 3.5"H

Tri- Star 4.5"W x 5.5"H

Palm-Leis 2.625"W x 8.625"H

**Double Horse** 4.625"W x 8.625"H

GingerBread 3.625"W x 8.25"H 2.25"W x 7.625"H 4.875"W x 8.625"H

Wright

Ice Cream Cone

QG1300TS02 OG1300TS07 QG1300TS08 QG1300V02 OG1300V07 QG1300V08 OG1300WR02 QG1300WR07 OG1300WR08 OG1300WR11

QG111007

OG111008

QG121007

OG121008

QG1310BR02

QG1310BR07

QG1310BR08

QG1310C02

QG1310C07 QG1310C08

QG1310C202

OG1310C207

QG1310C208

QG1310CS02

QG1310CS07

OG1310CS08

OG1310DH02

QG1310DH07

QG1310DH08

QG1310GB02

OG1310GB07

QG1310GB08

OG1310GB11

QG1310HK02

QG1310HK07

OG1310HK08 QG1310HS02

QG1310HS07

QG1310HS08

OG1310IC02

OG1310IC07 QG1310IC08

QG1310IC11

OG1310NK02 OG1310NK07

QG1310NK08

OG1310NR02

QG1310NR07

OG1310NR08

OG1310PL02 QG1310PL07

QG1310PL08

OG1310PL11

QG1310RS02

Tri-Star Hardware Long Bracket Kit Satin Nickel Tri-Star Long Bracket Kit Oil Rubbed Bronze Tri-Star Hardware Long Bracket Kit Black Vista Hardware Long Bracket Kit Satin Nickel Vista Hardware Long Bracket Kit Bronze Vista Hardware Long Bracket Kit Black Wright Hardware Long Bracket Kit Satin Nickel Wright Long Bracket Kit Oil Rubbed Bronze Wright Hardware Long Bracket Kit Black Wright Hardware Long Bracket Kit Barn Red

Complete Rolling Door Kit (with Short Brackets) Spade Hardware Short Bracket Kit Oil Rubbed Bronze Spade Hardware Short Bracket Kit Black Fleur-de-Lis Hardware Short Bracket Kit Oil Rubbed Bronze Fleur-de-Lis Hardware Short Bracket Kit Black Basic Rectangle Hardware Short Bracket Kit Satin Nickel Basic Rectangle Hardware Short Bracket Kit Oil Rubbed Bronze Basic Rectangle Hardware Short Bracket Kit Black Circles Hardware Short Bracket Kit Satin Nickel Circles Hardware Short Bracket Kit Oil Rubbed Bronze Circles Hardware Short Bracket Kit Black Castle 2 Hardware Short Bracket Kit Satin Nickel Castle 2 Hardware Short Bracket Kit Oil Rubbed Bronze Castle 2 Hardware Short Bracket Kit Black Cube Stick Hardware Short Bracket Kit Satin Nickel Cube Stick Hardware Short Bracket Kit Oil Rubbed Bronze Cube Stick Hardware Short Bracket Kit Black Double Horse Hardware Short Bracket Kit Satin Nickel Double Horse Hardware Short Bracket Kit Oil Rubbed Bronze Double Horse Hardware Short Bracket Kit Black GingerBread Hardware Short Bracket Kit Satin Nickel GingerBread Short Bracket Kit Oil Rubbed Bronze GingerBread Hardware Short Bracket Kit Black GingerBread Hardware Short Bracket Kit Barn Red Hook Hardware Short Bracket Kit Satin Nickel Hook Hardware Short Bracket Kit Oil Rubbed Bronze Hook Hardware Short Bracket Kit Black Horseshoe Hardware Short Bracket Kit Satin Nickel Horseshoe Hardware Short Bracket Kit Oil Rubbed Bronze Horseshoe Hardware Short Bracket Kit Black Ice Cream Cone Hardware Short Bracket Kit Satin Nickel Ice Cream Cone Short Bracket Kit Oil Rubbed Bronze Ice Cream Cone Hardware Short Bracket Kit Black Ice Cream Cone Hardware Short Bracket Kit Barn Red Kaminski Wolf Hardware Short Bracket Kit Satin Nickel Kaminski Wolf Short Bracket Kit Oil Rubbed Bronze Kaminski Wolf Hardware Short Bracket Kit Black

Notched Rectangle Hardware Short Bracket Kit Satin Nickel

Notched Rectangle Hardware Short Bracket Kit Oil Rubbed Bronze Notched Rectangle Hardware Short Bracket Kit Black

Palm-Leis Hardware Short Bracket Kit Satin Nickel

Palm-Leis Short Bracket Kit Oil Rubbed Bronze

Palm-Leis Hardware Short Bracket Kit Black

Palm-Leis Hardware Short Bracket Kit Barn Red

Round Stick Hardware Short Bracket Kit Satin Nickel

QG1310ST02 QG1310ST07 OG1310ST08 QG1310T02 QG1310T07 QG1310T08 OG1310TM02 QG1310TM07 QG1310TM08 QG1310TS02 OG1310TS07 QG1310TS08 OG1310V02 OG1310V07 QG1310V08 QG1310WR02 OG1310WR07 QG1310WR08

QG1310RS07

OG1310RS08

QG40202 QG40207 QG40208

QG1310WR11

QG13070102 QG13070107 QG13070108

Round Stick Hardware Short Bracket Kit Black Stick Hardware Short Bracket Kit Satin Nickel Stick Hardware Short Bracket Kit Oil Rubbed Bronze Stick Hardware Short Bracket Kit Black Triangle Hardware Short Bracket Kit Satin Nickel Triangle Hardware Short Bracket Kit Oil Rubbed Bronze Triangle Hardware Short Bracket Kit Black Top Mount Hardware Short Bracket Kit Satin Nickel Top Mount Short Bracket Kit Oil Rubbed Bronze Top Mount Hardware Short Bracket Kit Black Tri-Star Hardware Short Bracket Kit Satin Nickel Tri-Star Hardware Short Bracket KitOil Rubbed Bronze Tri-Star Hardware Short Bracket Kit Black Vista Hardware Short Bracket Kit Satin Nickel Vista Hardware Short Bracket Kit Bronze Vista Hardware Short Bracket Kit Black Wright Hardware Short Bracket Kit Satin Nickel Wright Short Bracket Kit Oil Rubbed Bronze Wright Hardware Short Bracket Kit Black Wright Hardware Short Bracket Kit Barn Red

Round Stick Hardware Short Bracket Kit Oil Rubbed Bronze

Bi-Parting Center Door Stop Bi-Parting Center Door Stop Satin Nickel Bi-Parting Center Door Stop Oil Rubbed Bronze Bi-Parting Center Door Stop Black

#### Latches

QG Sliding Door Latch & Strike Satin Nickel QG Sliding Door Latch & Strike Oil Rubbed Bronze QG Sliding Door Latch & Strike Black











Stick



**Door Latch** 



QG41 Splice is used to join two rails together









Barn Red

Black

#### **Roller Strap Installation**

- 1. Install the roller straps onto the top edge of the door. The location of these straps is critical for the proper, safe use of the rolling door.
- 2. The distance between the top of the door and the outer diameter of the back of the wheel (measured from the back of the door) should be 13/16" 7/8" (this will achieve approximately 3/32" gap between the top of the door and the rail when these measurements are achieved).
- 3. Using the screws provided attach the strap to the door. It is very important that the screws are installed into solid wood, not hollow-core doors with thin veneer skins. It is also recommended that you predrill the screw holes. Make sure that proper vertical alignment of the strap is achieved before fastening the strap to the door.

#### **Rail Installation**

- 1. The location of the rail is dependent on the height of the door, desired gap between the floor and bottom of door and desired overlay of top of the door to door opening.
- 2. Recommended spacing for the wall mounted brackets is 16"
- 3. The <u>Short Bracket</u> will accommodate doors up to 1-1/2" thick, the <u>Long Bracket</u> will accommodate doors up to 2-1/4" thick.
- 4. Wall brackets must be mounted securely into the studs behind the sheetrock. If the brackets are to be mounted to the moulding surrounding the opening, the moulding must be firmly secured to the wall framework.

#### **End Stops and Center Guide** (floor mounted & wall mounted)

- 1. After installing the door onto the rail, slide the door to the desired opened position.
- 2. Install the End Stop bracket to the floor or wall so that the door stops in the desired opened position.
- 3. Install the Center Guide bracket so that the door will always be captured by this bracket in the fully opened and fully closed position.
- 4. Repeat step #2 for installation of the other End Stop bracket when the door is in the closed position.

#### **Dimensional Specifications**

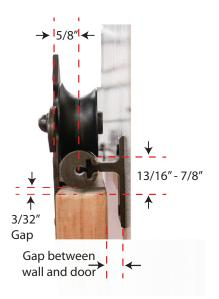
Gap between the wall and the door

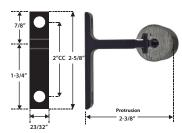
Using the Short Bracket: Door thickness minus 1-7/8'' = gap Using the Long Bracket: Door Thickness minus 2-1/2'' = gap

**Door width recommendation:** 4" wider than the opening (2" on each side)

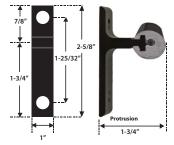
Door height recommendation: The height will depend on location of the bracket, but in applications where the brackets are not above the door opening (narrower door openings where the brackets can be on either side of the opening) 1" above the opening would be sufficient.







Long Bracket



**Short Bracket** 

