2.5 Cu. Ft. Countertop Merchandiser • NPCM25SB



Technical Specifications		
Refrigerator		
N		
85W		
1		
Black Vinyl Coated Steel		
304 Stainless Steel		
R-134A		
Digital		
1°C to 6°C		
34°F to 43°F		
115V / 60Hz		
1.3		
Partial / Stainless Steel		

Standard Feature

- ♦ Interior LED Lighting with On/Off Switch
- ◆ Chrome Plated Shelves
- ♦ Stainless Steel, Self Closing Door
- ◆ Electronic Temperature Control with Digital Display
- ◆ Automatic Defrost
- ◆ Key Lock

Accessories		
Shelves	2 (Full) 1 (Half)	
Fixed Shelves	No	
Internal Light	Yes	
Internal Light Switch	No	
External Light Switch	Yes	
Self Closing Door/Lid	Yes	
Adjustable Thermostat	Yes	

	Capacity	
Capacity		2.5 cu. ft.

Dillicisions	
External Dimensions (W x D x H)	17 x 19 x 25 in
Shinning Dimensions (W x D x H)	21 x 23 x 29 in

Weigl	ht
Net Weight	45 lbs.
Gross Weight	52 lbs.

Certified Safety Standard

◆ ETL Listed

◆ ETL Sanitation Listed





- ♦ 5 Years Compressor
- ♦ 1 Year Parts & Labor



1 Reach-In Glass Door Refrigerator (Swing Door) • NPGR1-S9B



Standard Feature

- Bottom Mounted Compressor
- Functional Accessory / Control Shelves
- Removable Door Gasket
- Insulating Anti-Fog Glass Door
- Accurate Temperature Control
- Interior LED lighting

Technical Specifications		
Product Classification	Refrigerator	
Climate Class	N	
Power	667W	
Number of Doors / Lids	1	
External Cabinet Material	Coated Steel	
Internal Cabinet Material	Aluminum Line with Steel Floor	
Type of Refrigeration Agent	R-134A	
Type of Temperature Control	Mechanical	
Temperature Range °C	0°C to 5°C	
Temperature Range °F	32°F to 41°F	
Voltage / Frequency	115V / 60Hz	
Amp	5.8	
Compressor HP	1/4+ HP	
Type of Insulation	3.0-inch Polyurethane Foam	
Door Handle	Partial	

Certified Safety Standard

• ETL Listed

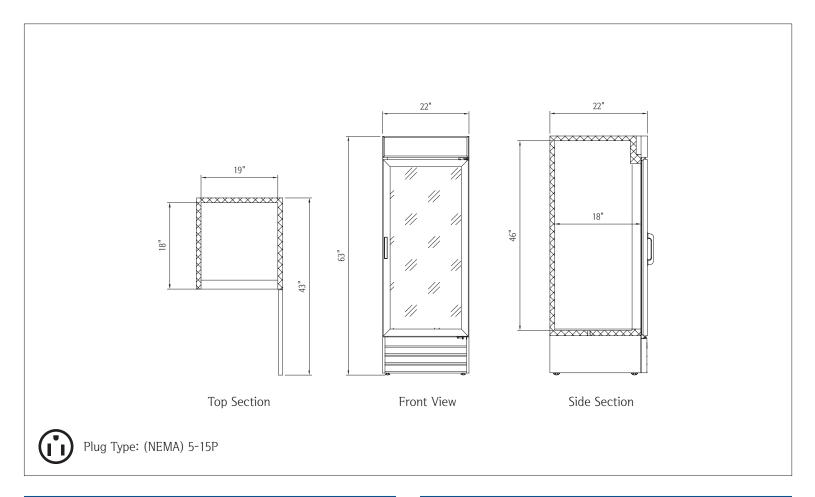




• ETL Sanitation Listed



1 Reach-In Glass Door Refrigerator (Swing Door) • NPGR1-S9B



Capacity	
Capacity	9 cu. ft.
Dimensions	
Internal Cabinet Width	19 in
Internal Cabinet Depth	18 in
Internal Cabinet Height	46 in
External Width	22 in
External Depth	22 in
External Height	63 in
Shipping Dimensions (W \times D \times H)	26 x 26 x 68 in

	Weight
Gross Weight	161 lbs.

Accessories		
Frost Free	Yes	
Adjustable Shelves	4	
Fixed Shelves	No	
Internal Light	Yes	
Internal Light Switch	No	
External Light Switch	No	
Self Closing Door/Lid	Yes	
Adjustable Thermostat	Yes	

1 Reach-In Glass Door Refrigerator (Swing Door) • NPGR1-SB



Standard Feature

- Bottom Mounted Compressor
- Functional Accessory / Control Shelves
- Removable Door Gasket
- Insulating Anti-Fog Glass Door
- Accurate Temperature Control
- Interior LED lighting
- Heavy-duty caster wheels

Technical Specifications		
Product Classification	Refrigerator	
Climate Class	N	
Power	989W	
Number of Doors / Lids	1	
External Cabinet Material	Coated Steel	
Internal Cabinet Material	Aluminum Line with Steel Floor	
Type of Refrigeration Agent	R-134A	
Type of Temperature Control	Mechanical	
Temperature Range °C	0°C to 5°C	
Temperature Range °F	32°F to 41°F	
Voltage / Frequency	115V / 60Hz	
Amp	8.6	
Compressor HP	1/3+ HP	
Type of Insulation	High Density Polyurethane Foam	
Door Handle	Partial	

Certified Safety Standard

• ETL Listed





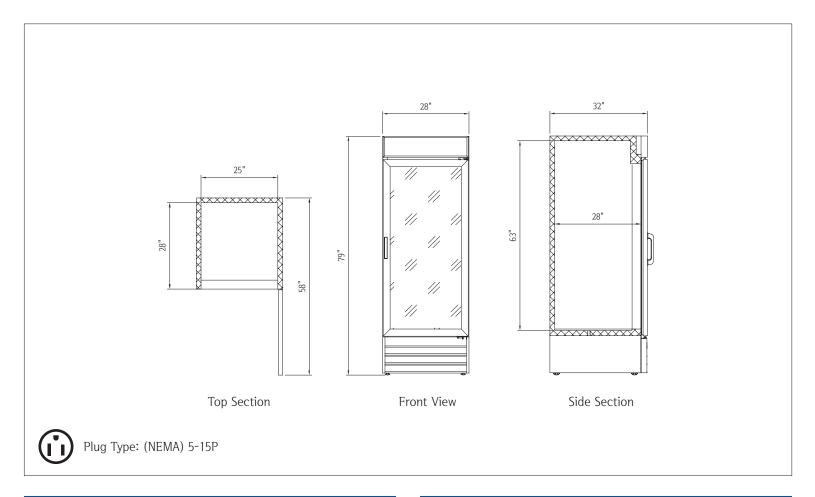
Warranty Information

◆ 5 Years Compressor



• 3 Year Parts & Labor

1 Reach-In Glass Door Refrigerator (Swing Door) • NPGR1-SB



·	
Capacity	23 cu. ft.
Dimensions	
Internal Cabinet Width	25 in
Internal Cabinet Depth	28 in
Internal Cabinet Height	63 in
External Width	28 in
External Depth	32 in
External Height	79 in
Shipping Dimensions (W x D x H)	31 x 35 x 85 in

Capacity

Weight	
Gross Weight	328 lbs.

Accessories	
Frost Free	Yes
Adjustable Shelves	4
Fixed Shelves	No
Internal Light	Yes
Internal Light Switch	No
External Light Switch	No
Self Closing Door/Lid	Yes
Adjustable Thermostat	Yes

2 Reach-In Glass Door Refrigerator (Swing Door) • NPGR2-SB



Standard Feature

- Bottom Mounted Compressor
- Functional Accessory / Control Shelves
- Removable Door Gasket
- Insulating Anti-Fog Glass Door
- Accurate Temperature Control
- Interior LED lighting
- Heavy-duty caster wheels

Technical Specifications		
Product Classification	Refrigerator	
Climate Class	N	
Power	1162W	
Number of Doors / Lids	2	
External Cabinet Material	Coated Steel	
Internal Cabinet Material	Aluminum Liner with Steel Floor	
Type of Refrigeration Agent	R-134A	
Type of Temperature Control	Digital	
Temperature Range °C	0°C to 5°C	
Temperature Range °F	32°F to 41°F	
Voltage / Frequency	115V / 60Hz	
Amp	10.1	
Compressor HP	1/2+ HP	
Type of Insulation	2.5-Inch Polyurethane Foam	
Door Handle	Partial	

Certified Safety Standard

◆ ETL Listed



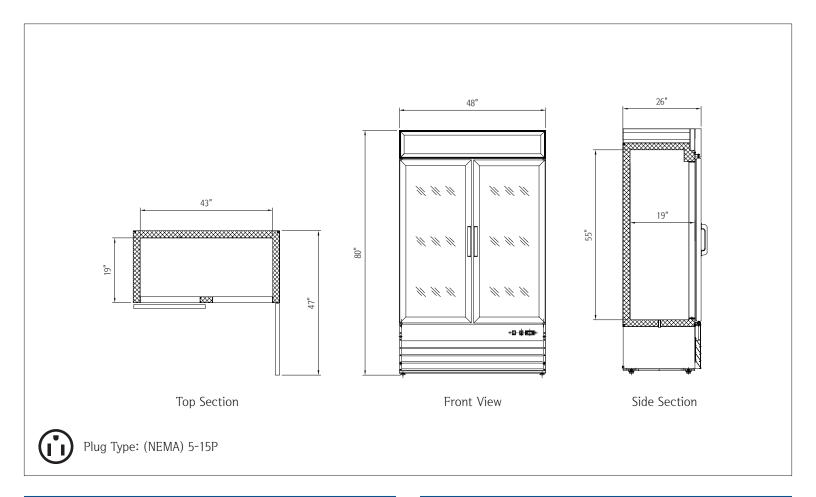


• ETL Sanitation Listed

- 5 Years Compressor
- 3 Year Parts & Labor



2 Glass Swing Door Merchandiser • NPGR2-SB



Capacity	29 cu. ft.	
Dimensions		
Internal Cabinet Width	43 in	
Internal Cabinet Depth	19 in	
Internal Cabinet Height	55 in	
External Width	48 in	
External Depth	26 in	
External Height	80 in	
Shipping Dimensions (W x D x H)	51 x 30 x 87 in	

Capacity

Weight	
Gross Weight	564 lbs.

Accessories		
Frost Free	Yes	
Adjustable Shelves	8	
Fixed Shelves	No	
Internal Light	Yes	
Internal Light Switch	No	
External Light Switch	No	
Self Closing Door/Lid	Yes	
Adjustable Thermostat	Yes	

2 Reach-In Glass Door Refrigerator (Swing Door) • NPGR2-S45B



Standard Feature

- Bottom Mounted Compressor
- Functional Accessory / Control Shelves
- Removable Door Gasket
- Insulating Anti-Fog Glass Door
- Accurate Temperature Control
- Interior LED lighting
- Heavy-duty caster wheels

Technical Specifications		
Product Classification	Refrigerator	
Climate Class	N	
Power	1058W	
Number of Doors / Lids	2	
External Cabinet Material	Coated Steel	
Internal Cabinet Material	Aluminum Liner with Steel Floor	
Type of Refrigeration Agent	R-134A	
Type of Temperature Control	Digital	
Temperature Range °C	0°C to 5°C	
Temperature Range °F	32°F to 41°F	
Voltage / Frequency	115V / 60Hz	
Amp	9.2	
Compressor HP	3/4 HP	
Type of Insulation	3.0-Inch Polyurethane Foam	
Door Handle	Partial	

Certified Safety Standard

◆ ETL Listed

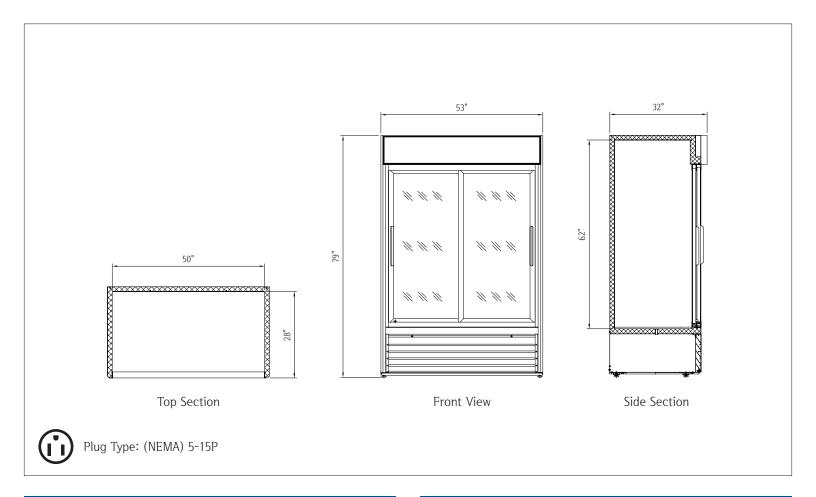




- 5 Years Compressor
- 3 Year Parts & Labor



2 Reach-In Glass Door Refrigerator (Swing Door) • NPGR2-S45B



Capacity		
Capacity	45 cu. ft.	
Dimensions		
Internal Cabinet Width	50 in	
Internal Cabinet Depth	28 in	
Internal Cabinet Height	62 in	
External Width	53 in	
External Depth	32 in	
External Height	79 in	
Shipping Dimensions (W \times D \times H)	56 x 33 x 84 in	

Accessories		
Adjustable Shelves	8	
Fixed Shelves	No	
Internal Light	Yes	
Internal Light Switch	No	
External Light Switch	Yes	
Self Closing Door/Lid	Yes	
Adjustable Thermostat	Yes	

Weight	
Net Weight	441 lbs.
Gross Weight	485 lbs.

3 Reach-In Glass Door Refrigerator (Swing Door) • NPGR3-SB



Standard Feature

- Bottom Mounted Compressor
- Functional Accessory / Control Shelves
- Removable Door Gasket
- Insulating Anti-Fog Glass Door
- Accurate Temperature Control
- Interior LED lighting
- Heavy-duty caster wheels

Technical Specifications		
Product Classification	Refrigerator	
Climate Class	N	
Power	1668W	
Number of Doors / Lids	3	
External Cabinet Material	Coated Steel	
Internal Cabinet Material	Aluminum Liner with Steel Floor	
Type of Refrigeration Agent	R-134A	
Type of Temperature Control	Digital	
Temperature Range °C	0°C to 5°C	
Temperature Range °F	32°F to 41°F	
Voltage / Frequency	115V / 60Hz	
Amp	14.5	
Compressor HP	3/4+ HP	
Type of Insulation	High Density Polyurethane Foam	
Door Handle	Partial	

Certified Safety Standard

• ETL Listed





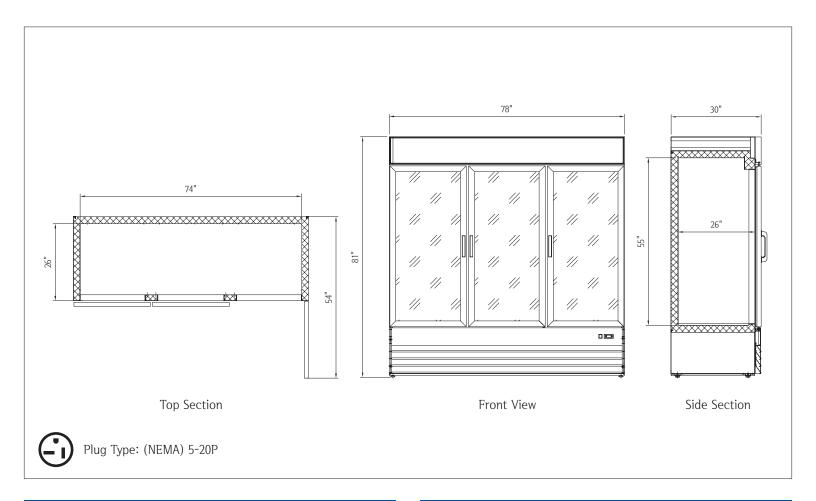
Warranty Information

◆ 5 Years Compressor



3 Year Parts & Labor

3 Reach-In Glass Door Refrigerator (Swing Door) • NPGR3-SB



Capacity		
Capacity	53 cu. ft.	
Dimensions		
Internal Cabinet Width	73 in	
Internal Cabinet Depth	26 in	
Internal Cabinet Height	55 in	
External Width	78 in	
External Depth	30 in	
External Height	81 in	
Shipping Dimensions (W x D x H)	80 x 33 x 83 in	

V	Veight
Gross Weight	840 lbs.

Acc	essories
Frost Free	Yes
Adjustable Shelves	12
Fixed Shelves	No
Internal Light	Yes
Internal Light Switch	No
External Light Switch	No
Self Closing Door/Lid	Yes
Adjustable Thermostat	Yes

1 Reach-In Glass Door Freezer (Swing Door) • NPGF1-S13



Standard Feature

- Bottom Mounted Compressor
- Functional Accessory / Control Shelves
- Removable Door Gasket
- Insulating Anti-Fog Glass Door
- Accurate Temperature Control
- Interior LED lighting
- Heavy-duty caster wheels

Technical Specifications	
Product Classification	Freezer
Climate Class	N
Power	1208W
Number of Doors / Lids	1
External Cabinet Material	Coated Steel
Internal Cabinet Material	Aluminum Liner with Steel Floor
Type of Refrigeration Agent	R-404A
Type of Temperature Control	Digital
Temperature Range °C	-23°C to -18°C
Temperature Range °F	-10°F to 0°F
Voltage / Frequency	115V / 60Hz
Amp	10.5
Compressor HP	3/4+ HP
Type of Insulation	3.0-Inch Polyurethane Foam
Door Handle	Partial

Certified Safety Standard

• ETL Listed





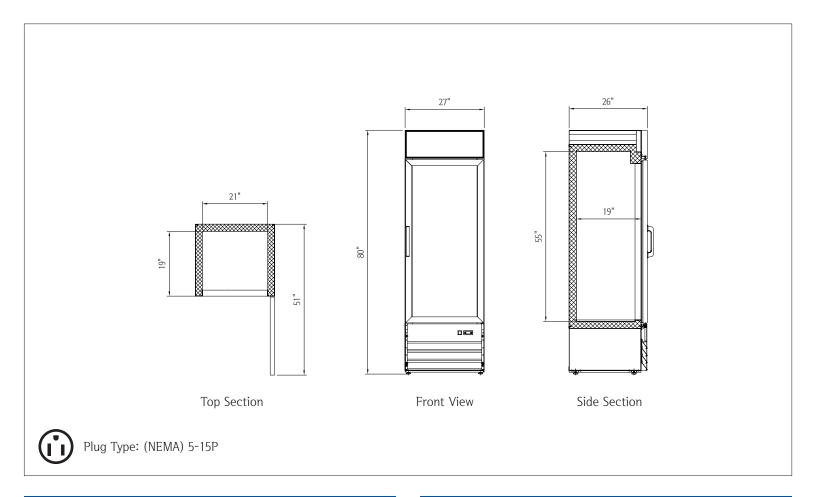
Warranty Information

◆ 5 Years Compressor



• 3 Year Parts & Labor

1 Reach-In Glass Door Freezer (Swing Door) • NPGF1-S13



Capacity	13 cu. ft.
Di	mensions
Internal Cabinet Width	21 in
Internal Cabinet Depth	19 in
Internal Cabinet Height	55 in
External Width	27 in
External Depth	26 in
External Height	80 in

Capacity

Weight	
Gross Weight 361 lbs.	

30 x 30 x 87 in

Accessories	
Cycle Defrosting	Yes
Frost Free	Yes
Adjustable Shelves	4
Fixed Shelves	No
Internal Light	Yes
Internal Light Switch	No
External Light Switch	No
Self Closing Door/Lid	Yes
Adjustable Thermostat	Yes

Shipping Dimensions (W x D x H)

1 Reach-In Glass Door Freezer (Swing Door) • NPGF1-SB



Standard Feature

- Bottom Mounted Compressor
- Functional Accessory / Control Shelves
- Removable Door Gasket
- Insulating Anti-Fog Glass Door
- Accurate Temperature Control
- Interior LED lighting
- Heavy-duty caster wheels

Technical Specifications	
Product Classification	Freezer
Climate Class	N
Power	1104W
Number of Doors / Lids	1
External Cabinet Material	Coated Steel
Internal Cabinet Material	Aluminum Liner with Steel Floor
Type of Refrigeration Agent	R-404A
Type of Temperature Control	Digital
Temperature Range °C	-23°C to -18°C
Temperature Range °F	-10°F to 0°F
Voltage / Frequency	115V / 60Hz
Amp	9.6
Compressor HP	3/4+ HP
Type of Insulation	3.0-Inch Polyurethane Foam
Door Handle	Partial

Certified Safety Standard

• ETL Listed





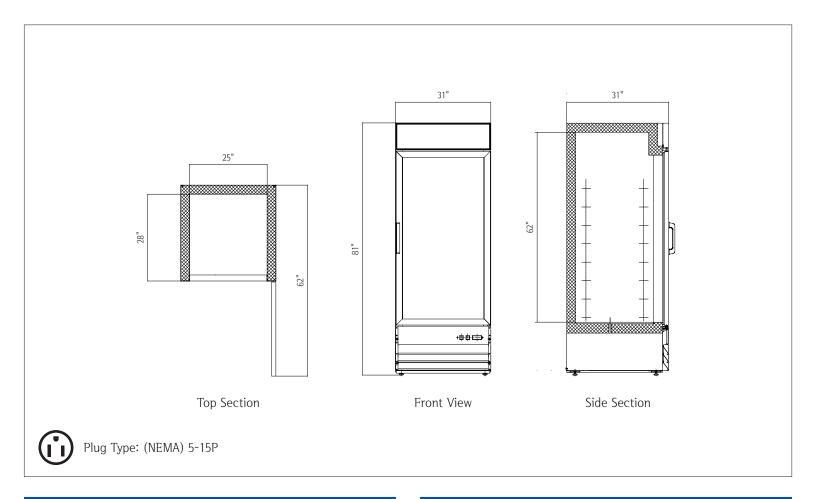
Warranty Information

• 5 Years Compressor



• 3 Year Parts & Labor

1 Reach-In Glass Door Freezer (Swing Door) • NPGF1-SB



Capacity	
Capacity	23 cu. ft.
Dimensions	
Internal Cabinet Width	25 in
Internal Cabinet Depth	28 in
Internal Cabinet Height	62 in
External Width	31 in
External Depth	31 in
External Height	81 in
Shipping Dimensions (W \times D \times H)	33 x 37 x 89 in

Accessories	
Cycle Defrosting	Yes
Frost Free	Yes
Adjustable Shelves	4
Fixed Shelves	No
Internal Light	Yes
Internal Light Switch	No
External Light Switch	No
Self Closing Door/Lid	Yes
Adjustable Thermostat	Yes

Weight	
Gross Weight	551 lbs.

2 Reach-In Glass Door Freezer (Swing Door) • NPGF2-SB



Standard Feature

- Bottom Mounted Compressor
- Functional Accessory / Control Shelves
- Removable Door Gasket
- Insulating Anti-Fog Glass Door
- Accurate Temperature Control
- Interior LED lighting
- Heavy-duty caster wheels

Technical Specifications	
Product Classification	Freezer
Climate Class	N
Power	1725W
Number of Doors / Lids	2
External Cabinet Material	Coated Steel
Internal Cabinet Material	Aluminum Liner with Steel Floor
Type of Refrigeration Agent	R-404A
Type of Temperature Control	Digital
Temperature Range °C	-23°C to -18°C
Temperature Range °F	-10°F to 0°F
Voltage / Frequency	115V / 60Hz
Amp	15
Compressor HP	1 HP
Type of Insulation	3.0-Inch Polyurethane Foam
Door Handle	Partial

Certified Safety Standard

• ETL Listed



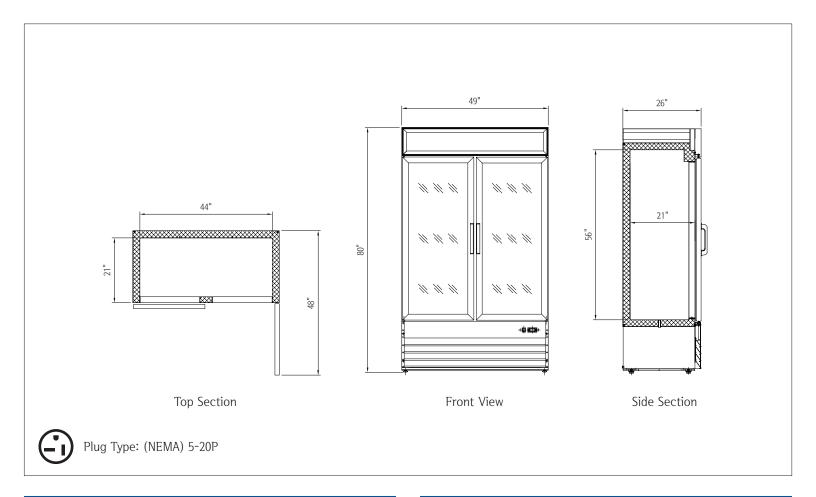




- ◆ 5 Years Compressor
- 3 Year Parts & Labor



2 Reach-In Glass Door Freezer (Swing Door) • NPGF2-SB



Capacity	29 cu. ft.
	Dimensions
Internal Cabinet Width	44 in
Internal Cabinet Depth	21 in
Internal Cabinet Height	56 in
External Width	49 in
External Depth	26 in
External Height	80 in

Capacity

Weight	
Gross Weight	606 lbs.

52 x 30 x 87 in

Accessories	
Cycle Defrosting	Yes
Frost Free	Yes
Adjustable Shelves	8
Fixed Shelves	No
Internal Light	Yes
Internal Light Switch	No
External Light Switch	No
Self Closing Door/Lid	Yes
Adjustable Thermostat	Yes

Shipping Dimensions (W x D x H)

2 Reach-In Glass Door Freezer (Swing Door) • NPGF2-S45B



Standard Feature

- Bottom Mounted Compressor
- Functional Accessory / Control Shelves
- Removable Door Gasket
- Insulating Anti-Fog Glass Door
- Accurate Temperature Control
- Interior LED lighting
- Heavy-duty caster wheels

Product Classification	Freezer
Climate Class	N
Power	1656W
Number of Doors / Lids	2
External Cabinet Material	Coated Steel
Internal Cabinet Material	Aluminum Liner with Steel Floor
Type of Refrigeration Agent	R-404A
Type of Temperature Control	Digital
Temperature Range °C	-23°C to -18°C
Temperature Range °F	-10°F to 0°F
Voltage / Frequency	115V / 60Hz

14.4

1-1/4 HP

3.0-Inch Polyurethane Foam

Partial

Amp

Compressor HP

Type of Insulation
Door Handle

Technical Specifications

Certified Safety Standard

• ETL Listed



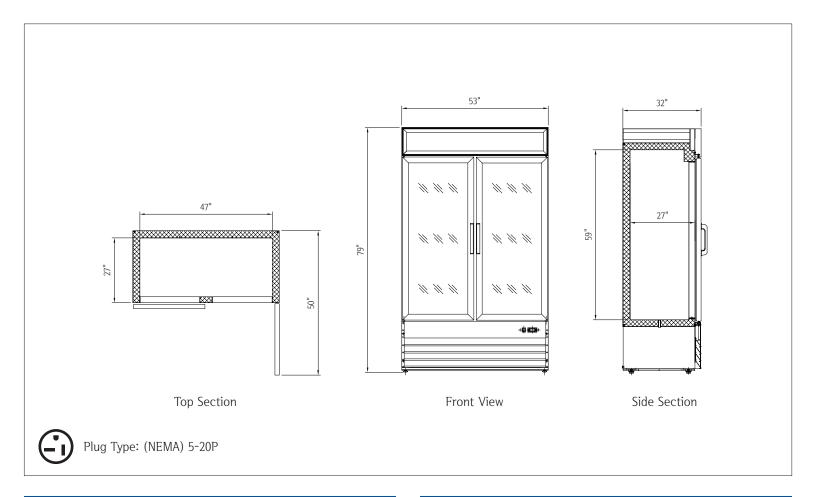


◆ ETL Sanitation Listed

- 5 Years Compressor
- 3 Year Parts & Labor



2 Reach-In Glass Door Freezer (Swing Door) • NPGF2-S45B



Capacity	
Capacity	45 cu. ft.
Dimensions	
Internal Cabinet Width	47 in
Internal Cabinet Depth	27 in
Internal Cabinet Height	59 in
External Width	53 in
External Depth	32 in
External Height	79 in
Shipping Dimensions (W \times D \times H)	56 x 33 x 84 in

Weight		
Net Weight	573 lbs.	
Gross Weight	617 lbs.	

Accessories		
Frost Free	Yes	
Adjustable Shelves	8	
Fixed Shelves	No	
Internal Light	Yes	
Internal Light Switch	No	
External Light Switch	Yes	
Self Closing Door/Lid	Yes	
Adjustable Thermostat	Yes	

3 Reach-In Glass Door Freezer (Swing Door) • NPGF3-SB



Standard Feature

- Bottom Mounted Compressor
- Functional Accessory / Control Shelves
- Removable Door Gasket
- Insulating Anti-Fog Glass Door
- Accurate Temperature Control
- Interior LED lighting
- Heavy-duty caster wheels

Technical Specifications	
Product Classification	Freezer
Climate Class	N
Power	2358W
Number of Doors / Lids	3
External Cabinet Material	Coated Steel
Internal Cabinet Material	Aluminum Liner with Steel Floor
Type of Refrigeration Agent	R-404A
Type of Temperature Control	Digital
Temperature Range °C	-23°C to -18°C
Temperature Range °F	-10°F to 0°F
Voltage / Frequency	115V / 60Hz
Amp	20.5
Compressor HP	(2) 3/4+ HP
Type of Insulation	3.0-Inch Polyurethane Foam
Door Handle	Partial

Certified Safety Standard

◆ ETL Listed

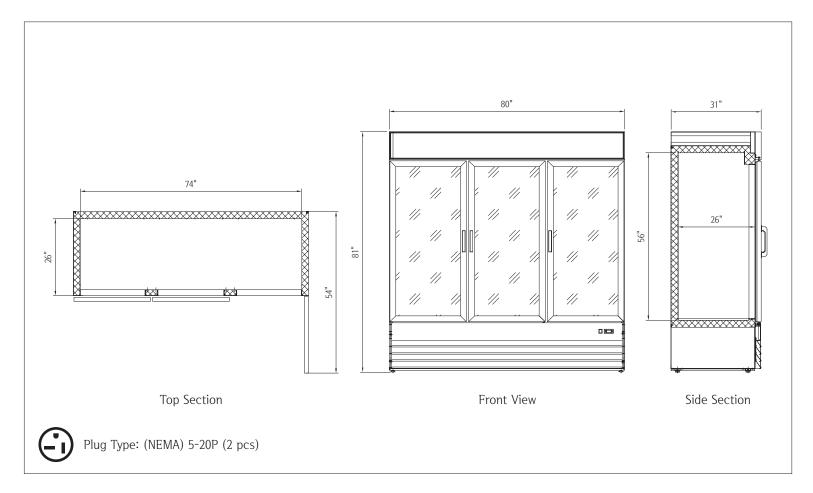




- 5 Years Compressor
- 3 Year Parts & Labor



3 Reach-In Glass Door Freezer (Swing Door) • NPGF3-SB



Capacity	
Capacity	52 cu. ft.
Dimensions	
Internal Cabinet Width	74 in
Internal Cabinet Depth	26 in
Internal Cabinet Height	56 in
External Width	80 in
External Depth	31 in
External Height	81 in
Shipping Dimensions (W \times D \times H)	83 x 33 x 85 in

Weight	
Gross Weight 870 lbs.	

Accessories		
Cycle Defrosting	Yes	
Frost Free	Yes	
Adjustable Shelves	12	
Fixed Shelves	No	
Internal Light	Yes	
Internal Light Switch	No	
External Light Switch	No	
Self Closing Door/Lid	Yes	
Adjustable Thermostat	Yes	

2 Reach-In Glass Door Refrigerator (Slide Door) • NPGR2-B



Standard Feature

- Bottom Mounted Compressor
- Functional Accessory / Control Shelves
- Removable Door Gasket
- Insulating Anti-Fog Glass Door
- Accurate Temperature Control
- Interior LED lighting
- Heavy-duty caster wheels

Technical	Specifications

Product Classification	Refrigerator
Climate Class	N
Power	1058W
Number of Doors / Lids	2
External Cabinet Material	Coated Steel
Internal Cabinet Material	Aluminum Liner with Steel Floor
Type of Refrigeration Agent	R-134A
Type of Temperature Control	Mechanical
Temperature Range °C	0°C to 5°C
Temperature Range °F	32°F to 41°F
Voltage / Frequency	115V / 60Hz
Amp	9.2
Compressor HP	1/2+ HP
Type of Insulation	High Density Polyurethane Foam
Door Handle	Partial

Certified Safety Standard

• ETL Listed



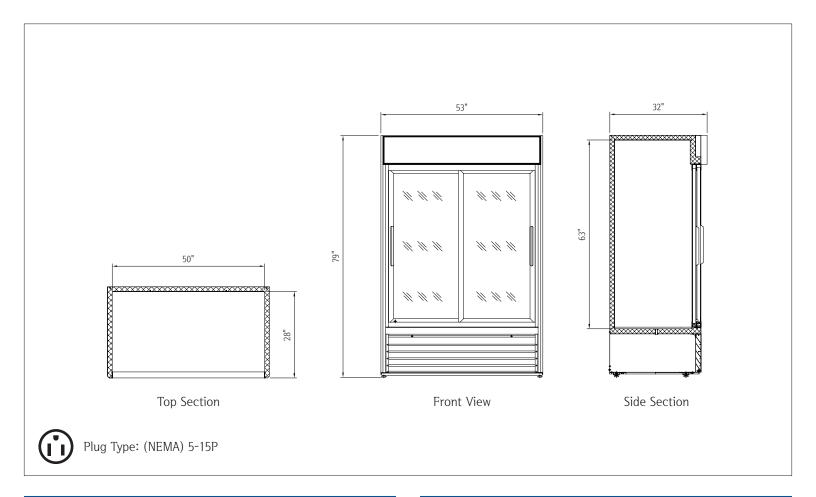




- ◆ 5 Years Compressor
- 3 Year Parts & Labor



2 Reach-In Glass Door Refrigerator (Slide Door) • NPGR2-B



Capacity		
Capacity	45 cu. ft.	
Dimensions		
Internal Cabinet Width	50 in	
Internal Cabinet Depth	28 in	
Internal Cabinet Height	63 in	
External Width	53 in	
External Depth	32 in	
External Height	79 in	
Shipping Dimensions (W x D x H)	56 x 33 x 84 in	

Accessories	
Frost Free	Yes
Adjustable Shelves	8
Fixed Shelves	No
Internal Light	Yes
Internal Light Switch	No
External Light Switch	No
Self Closing Door/Lid	Yes
Adjustable Thermostat	Yes

Weight	
Gross Weight	580 lbs.